



MELISSA HARTMANN APRIL 8, 2021



The Swiss Army Knife of Burden Carriers (IC engine, no electric version)

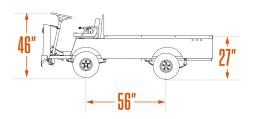
The MC-360 is our most versatile multi-passenger burden carrier. This durable, low-maintenance work truck easily hauls heavy loads over long distances, and can be equipped with decks of up to 96" to further reduce the number of trips per shift. Its short turning radius and well-balanced design with rear batteries ensure superior maneuverability, traction and braking for greater safety. Standard features include bolt-on front bumper, high-strength tubular frame and 14-G diamond-plate steel body. A UL-approved vehicle with unlimited configurations.

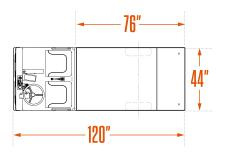


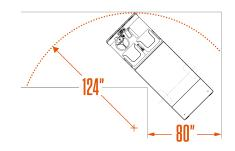
Personnel Carriers, Burden Carriers

Other Models : IC, IC SD









Dimensions

VEHICLE		
Height	46"	1,168 mm
Length	120"	3,048 mm
Width	44"	1,118 mm
Wheel Base	60"	1,524 mm
Ground Clearance	n/a	n/a
DECK		
Height	27"	686 mm
Width	44"	1,118 mm
Length	76"	1,930 mm
UNIT WEIGHT		
With Batteries	n/a	n/a
Without Batteries	n/a	n/a
BATTERIES		
Height	n/a	n/a
Length	n/a	n/a
Width	n/a	n/a
Weight - Min	n/a	n/a
Weight - Max	n/a	n/a

Performances

VEHICLE

Passengers	2	
Load Capacity	2,000 lbs	907 kg
Tow Capacity	6,000 lbs	2,722 kg
Drawbar Pull - Normal	n/a	n/a
Drawbar Pull - Ultimate	n/a	n/a
Speed MPH	15 mph	24 km/h
Turning Radius	124"	3,150 mm

 $\label{thm:continuous} \textit{Vehicle shown may have optional accessories and is provided for illustrative purposes only.}$

Specifications and standard equipment are subject to change without notice.

Specifications

POWERTRAIN

Motor	n/a
Controller	n/a
Drive Axle	Dual hydraulic wheel motors
Brakes	4-wheel hydraulic discs brakes, hand lever parking brake
Wheels	5.7x8 LRB pneumatic tires
Transmission	Hydrostatic pump
Suspension	Front and rear leaf spring with shock absorbe suspensions
Starter	12-V positive engaging starter
Clutch	Automatic, automotive control
Engine	V-twin cylinders, fan-cooled, 4-cycle gas engin
ENERGY	
Voltage	n/a
Battery	n/a
Charger	n/a
Alternator	15 amp flywheel alternator
Fuel	Unleaded regular gas only, 7 U.S. gallon tank capacity

CHASSIS

Body	14-G diamond-plate steel body, tubular frame
Color	Security orange or federal yellow
Lights	LED dual headlights & tail/brake lights

OPERATOR COMPARTMENT

Steering	Automotive steering wheel
Seats	Two bucket seats on slide adjusters
Indicators	Fuel gauge
Safety	Seat switch, neutral start switch, oil sentry, automatic engine shut down
Accessories	Horn, neutral start switch

Standards

Conforms to UL 558 and ANSI B56.8





POPULAR OPTIONS

With unlimited configurations, we make customization quick, easy and affordable.

Cabs & Top Covers

G320-041	Steel cab & doors, wiper, rearview mirror, sound insulation
Decks	
360-054A	Steel cargo box. 10" deep."
Safety Features	
360-026	Pole mounted strobe light
Seats	
360-051	Fold away seat, center (2 additional passengers)
Wheels	
360-077	500 x 8 solid soft rubber wheels

The list above shows the most popular options for this vehicle. More options are available. To learn more about the MC - 360 - IC HD options, please contact your representative. Options, specifications and standard equipment are subject to change without notice.





Melissa Hartmann Marketing Team **Atlas Companies**

mhartmann@AtlasLift.com